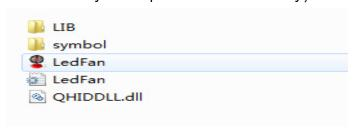
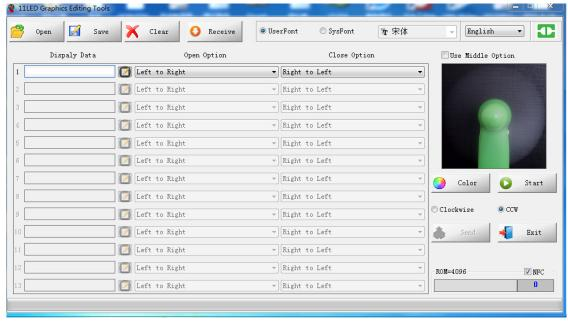
11LED Computer Programming Software Instruction

Any software installation
XP WIN7 system open to use directly, after unzip the software

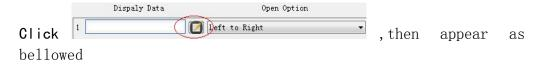


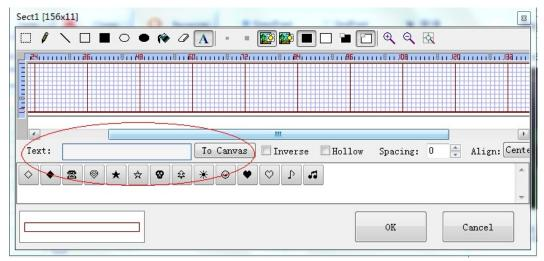
double-click LedFan to open the software



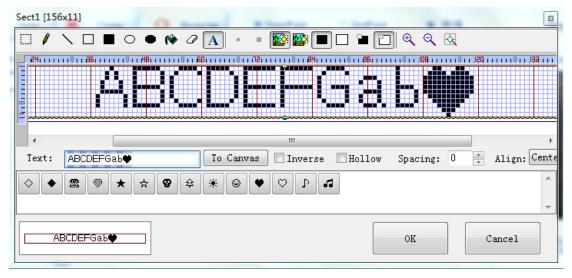
The tick for mobile phone version of APP+ computer programming

• Operation

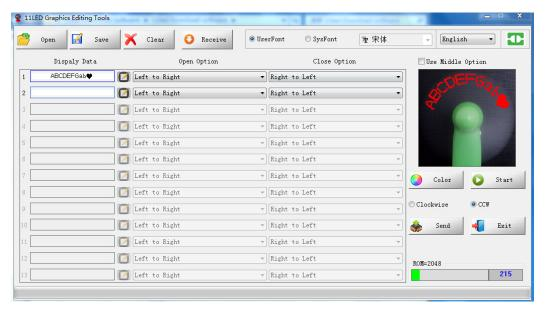




Input the word you want, eg. ABCDEFG or Company's Logo. As belowed:



Go back to main interface after create your required words.



Open:open the saved design from the computer.

Save: save the operated design in the computer.

Reception:read the design through the USB

The software support multiple languages, choose the language you need.

Edit your required designs and words at the same, insert the USB, then click send, can send the designs and words to the products.

Tips:

- 1. Pay attention the link state after insert the USB
- 2. Pull out the USB after download.
- 3. If you have any question pls contact your dealer to solve.